#### AATLASSIAN

The content described herein is intended to outline our general product direction for informational purposes only. It is not a commitment to deliver any material, code, or functionality, and should not be relied upon in making purchasing decisions.

The development, release, and timing of any features or functionality described herein remain at the sole discretion of Atlassian and is subject to change.



### From PPM to LPM

with Jira, Jira Align, and Tempo







# PPM+LPM=

### The larger the org, the more difficult it gets



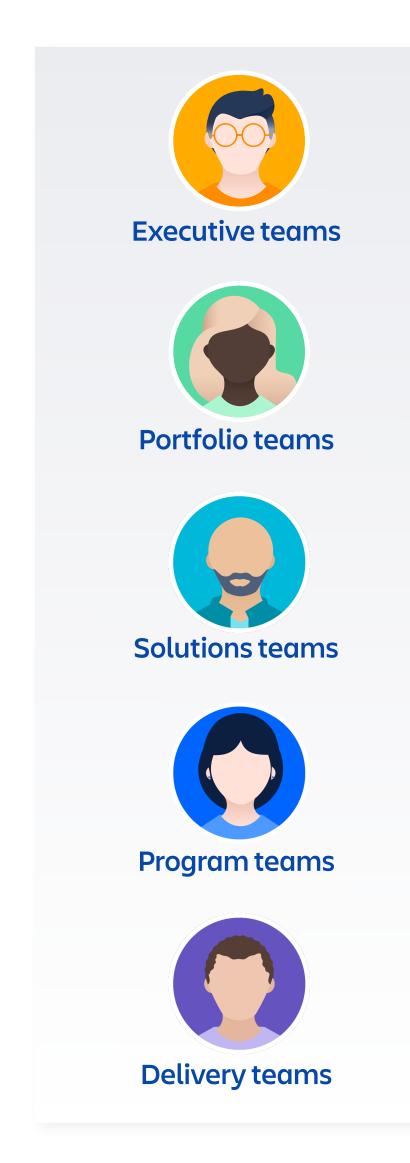
Budgets

Capacity planning

Roadmaps/forecasts

Objectives

### Knowledge must flow seamlessly to scale



Slides Transformation assessments Slides tool

Spreadsheets

Custom dashboards

Custom reports

Slides

Local documents

Spreadsheets

**PMM** solution

**Emails** 

Roadmap

Dependency emails

Time tracking

















### Jira Align




#### **Empower your teams**

Keep your teams
working in Jira while
extending
coordination and
planning to the
program, portfolio,
and enterprise



### Make all work visible

Aggregate team-level data to make all work visible across your enterprise in real time



### Align work to purpose

Get everyone on the same page to determine scope, roadmaps, and dependencies across teams and portfolios




### Optimize for outcomes

Connect strategic investments with customer value and drive outcomes faster and more reliably


#### **INTRODUCING TEMPO**

# Lightweight strategic portfolio management for modern product organizations



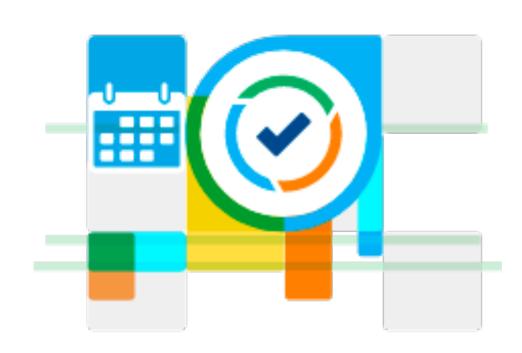
### Roadmapping & idea management

Align on your strategy organization-wide with boardroom-ready roadmaps



### Project & program management

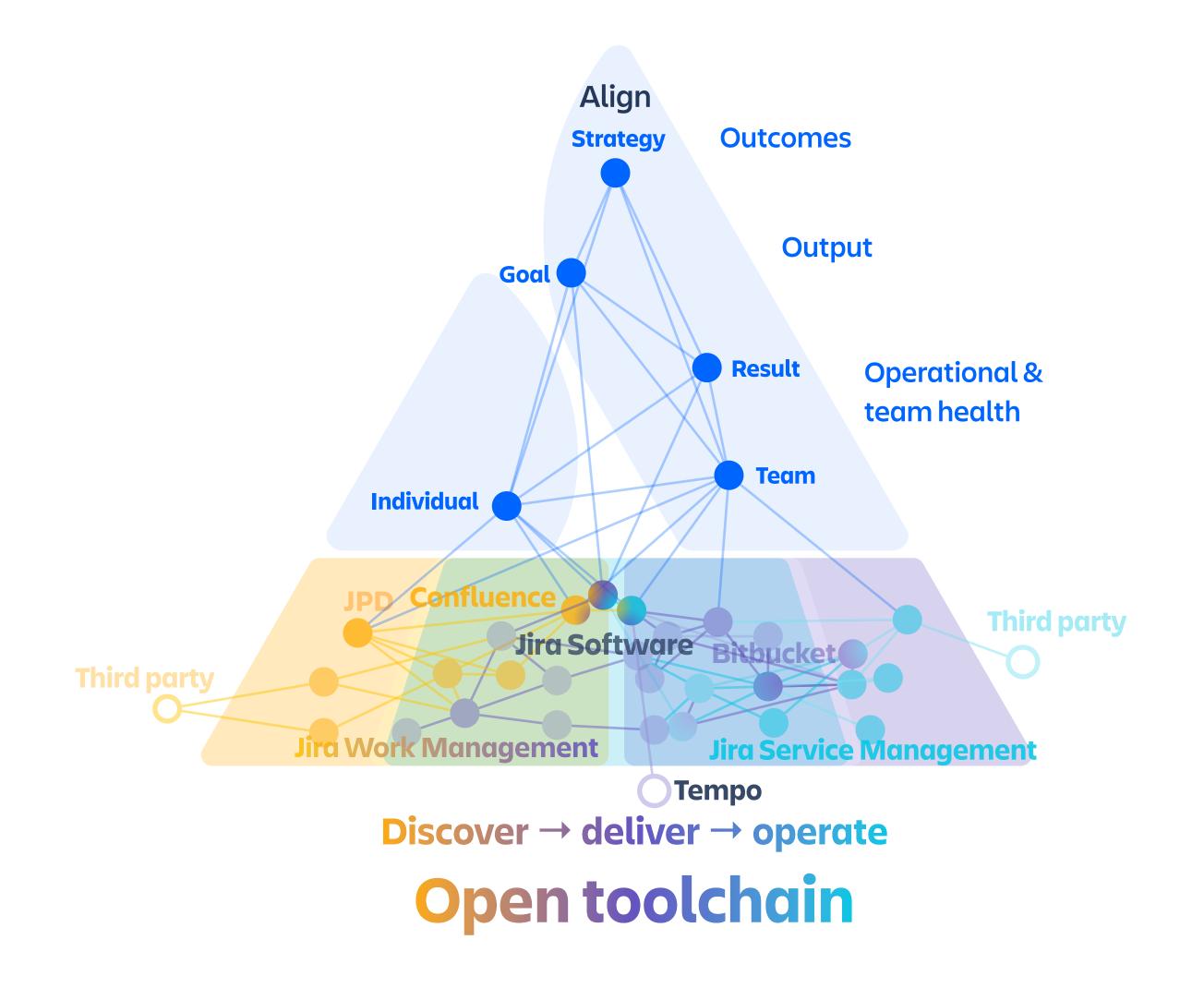
Visualize multiple projects and programs to efficiently execute your plans



### Resource & cost management

Make decisions informed by time data to optimize your plans and resources

#### Connected data foundation



#### JIRA ALIGN

#### Prioritization

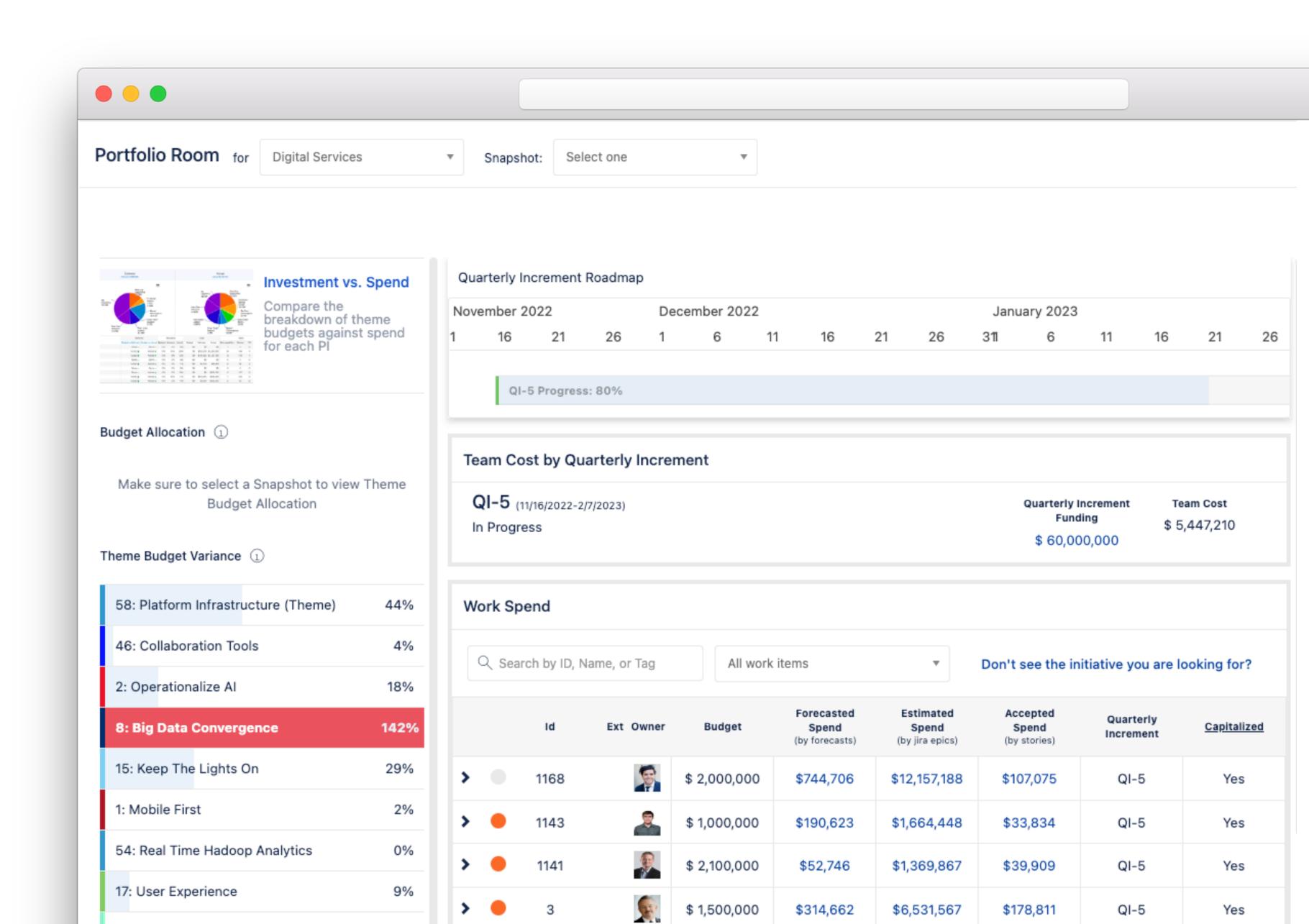
Based on value

#### Capacity management

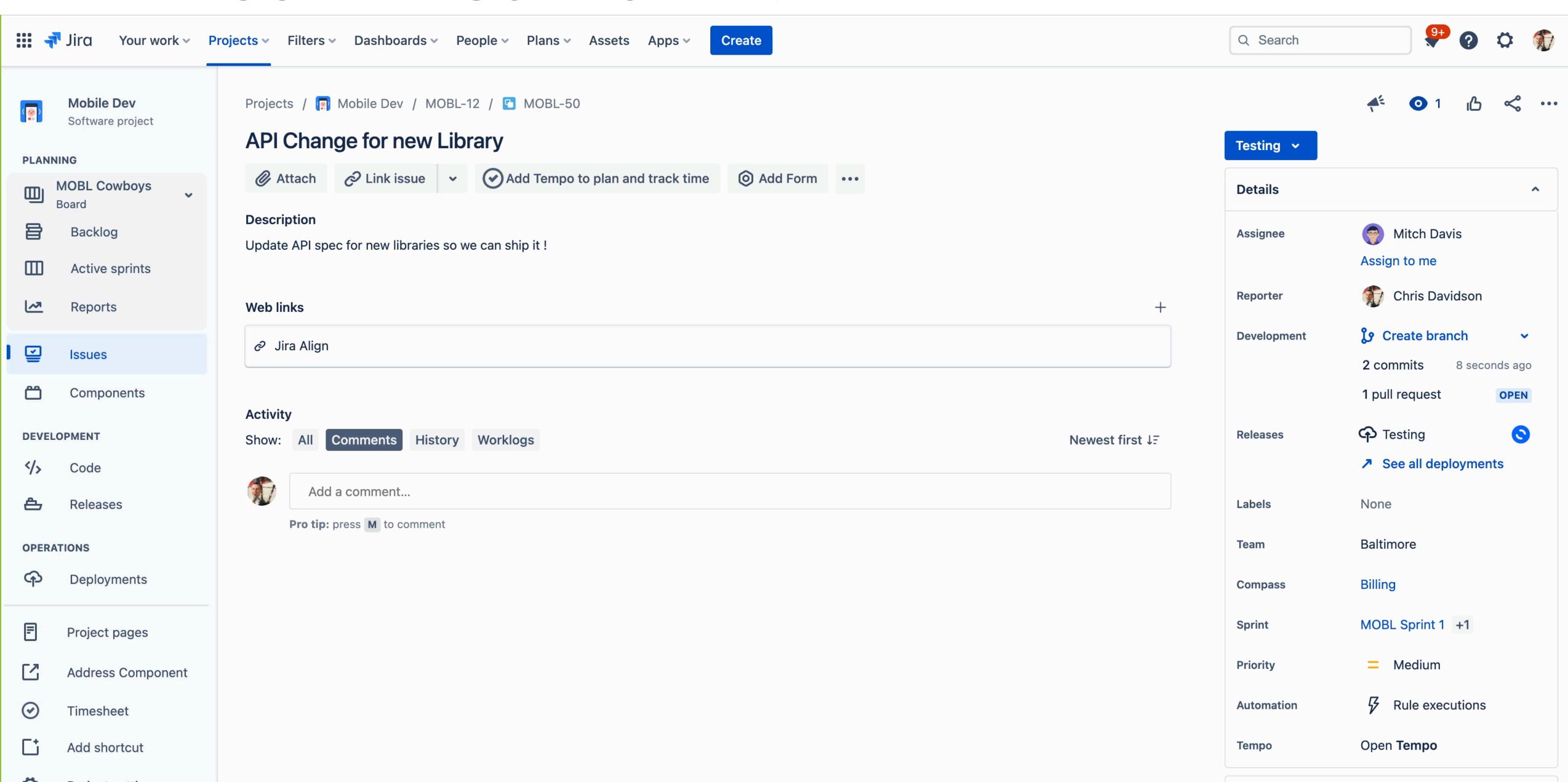
Predictability of durable teams

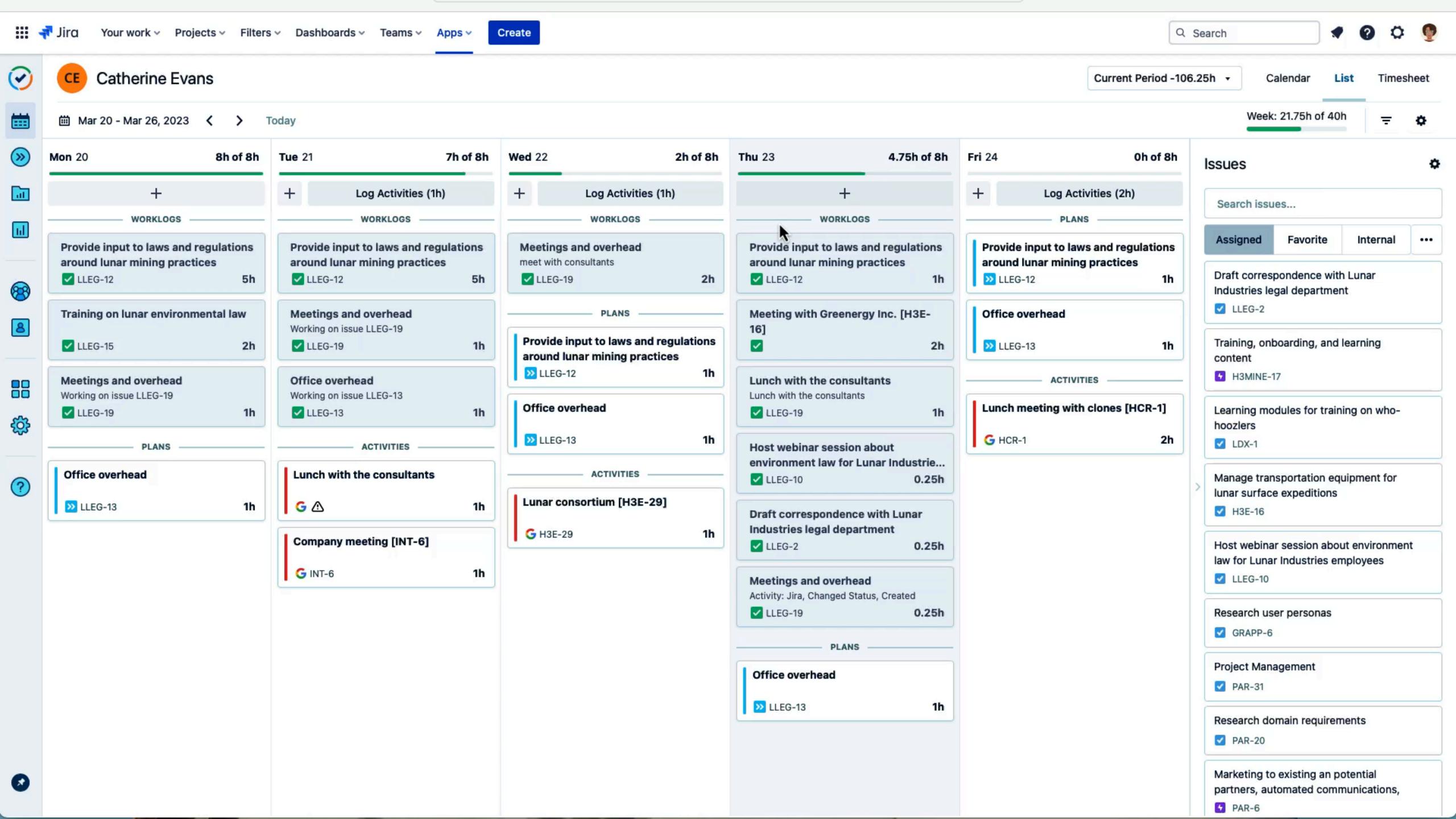
#### Budgeting

Estimating and capitalizing work



#### **TEAMS CRANKING ON WORK IN JIRA**



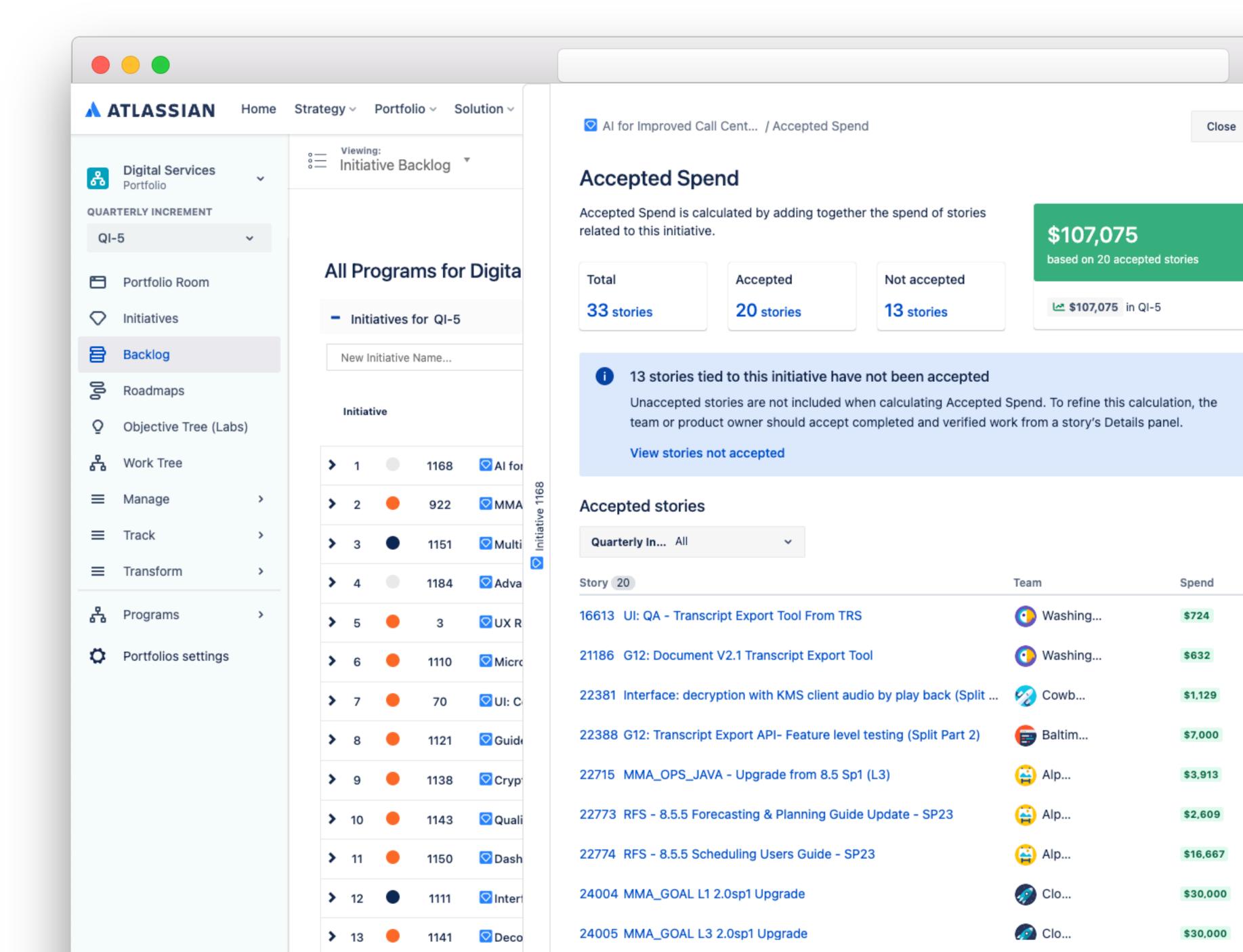


Accepted stories

CapEx OpEx

Portfolio

Power of data

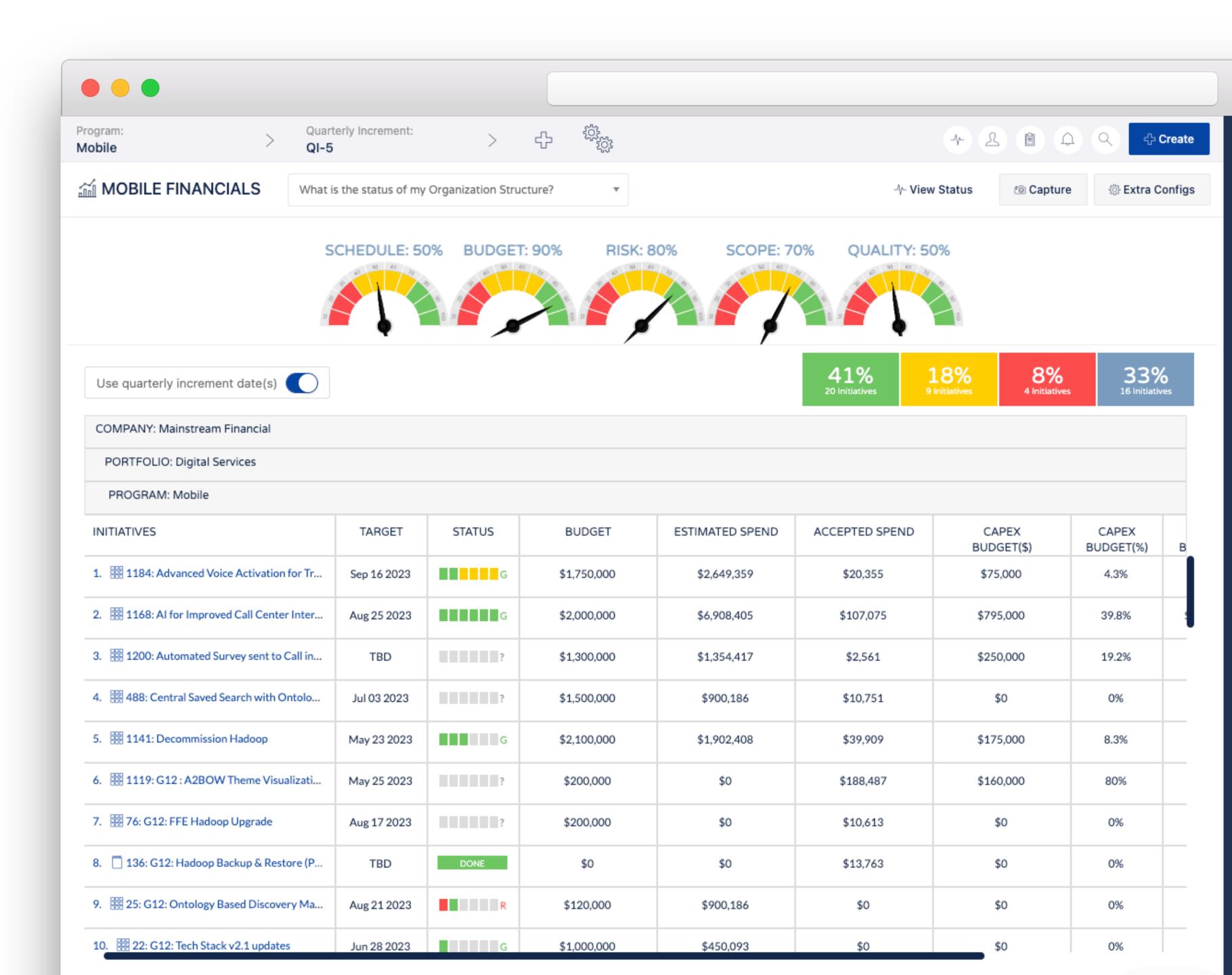


Accepted stories

CapEx OpEx

Portfolio

Power of data



Accepted stories

CapEx OpEx

Portfolio

Power of data

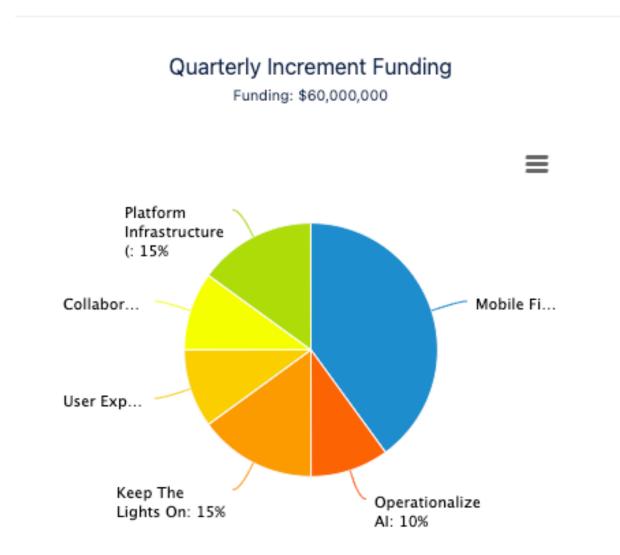


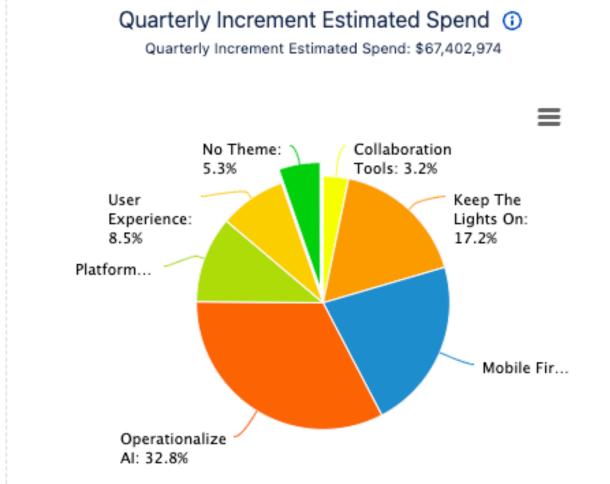
#### Investment vs. Spend

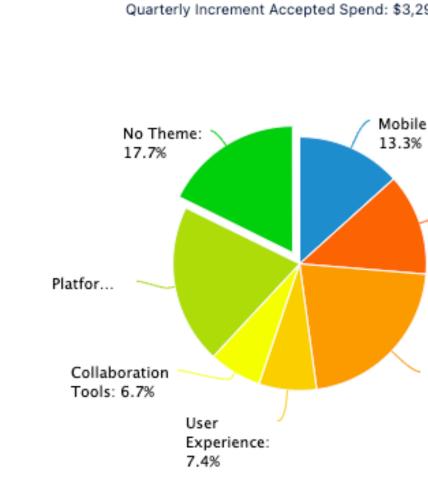
Set theme guardrails

Select Some Options

Apply







Quarterly Increment Accepted Sp

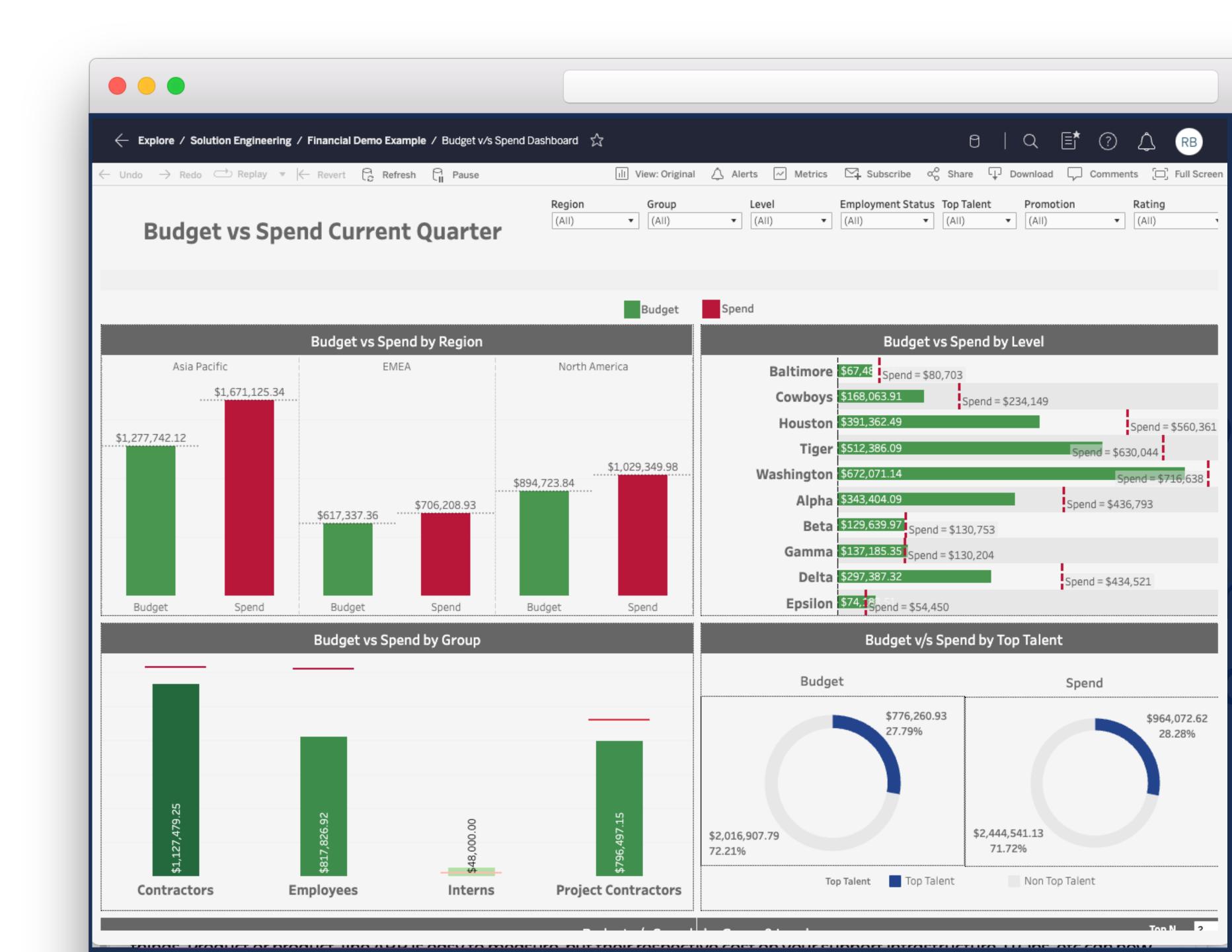
|               |                                 | Allocation |                 |                | Investment and Spend |                     |                    | Work      |         |                              |    |
|---------------|---------------------------------|------------|-----------------|----------------|----------------------|---------------------|--------------------|-----------|---------|------------------------------|----|
| Id            | Themes                          | Funding    | Estimated Spend | Accepted Spend | Funding              | Estimated Spend (1) | Accepted Spend (i) | Initiativ | Stories | Total Quarterly Estimate (1) | Po |
| 1             | Mobile First                    | 40%        | 21.9%           | 13.3%          | \$24,000,000         | \$14,744,782        | \$439,158          | 11        | 188     | 720                          |    |
| 2             | Operationalize Al               | 10%        | 32.8%           | 13%            | \$6,000,000          | \$22,101,113        | \$427,898          | 15        | 171     | 303                          |    |
| 15            | Keep The Lights On              | 15%        | 17.2%           | 21.5%          | \$9,000,000          | \$11,619,130        | \$709,983          | 13        | 151     | 464                          |    |
| 17            | User Experience                 | 10%        | 8.5%            | 7.4%           | \$6,000,000          | \$5,731,311         | \$242,616          | 10        | 61      | 142                          |    |
| 46            | Collaboration Tools             | 10%        | 3.2%            | 6.7%           | \$6,000,000          | \$2,183,211         | \$221,705          | 3         | 37      | 1                            |    |
| 58            | Platform Infrastructure (Theme) | 15%        | 11%             | 20.3%          | \$9,000,000          | \$7,434,729         | \$670,545          | 10        | 30      | 422                          |    |
|               | No Theme                        | 0%         | 5.3%            | 17.7%          | \$0                  | \$3,588,697         | \$584,078          | 2         | 71      | 0                            |    |
| Total         |                                 | 100%       | 100%            | 100%           | \$60,000,000         | \$67,402,974        | \$3,295,983        | 64        | 709     | 2052                         |    |
| No Estimation |                                 |            |                 |                |                      |                     |                    | 17        | 17      |                              |    |

Accepted stories

CapEx OpEx

Portfolio

Power of data





## Thank you.



